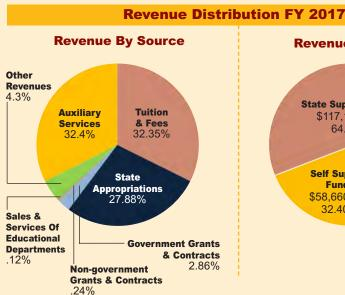
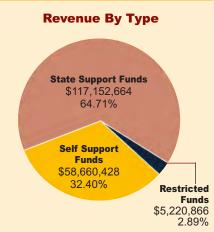
Financial Report

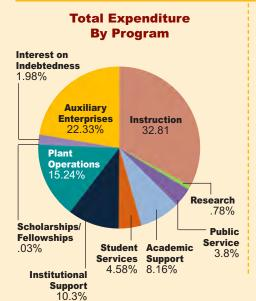
The Year In Review

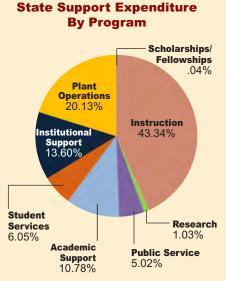
The University had a successful year financially. Total revenues increased from \$175.1 million to \$181.0 million, primarily due a state appropriation increase (\$2.4 million) and a 2 percent tuition increase (\$3.0 million). Total expenses increased from \$160.1 to \$170.8 million, primarily related to the opening of the Guerrieri Academic Commons (\$2.4 million) and increased facility maintenance projects (\$5.8 million). The University continues to direct funds to implement Strategic Plan goals. On the capital projects side, construction was completed on the Guerrieri Academic Commons and the softball stadium.





Expenditure Summary FY 2017





University Financial Report Fiscal Year 2017

Revenues	FYE 6/30/17
Tuition & Fees	\$58,567,448
State Appropriation	50,480,31
Government Grants & Contracts	4,784,389
Non-governmental Grants & Contracts	436,477
Sales & Services of Educational Departments	313,790
Other Revenues	7,791,107
Auxiliary Services	58,660,428
Total Revenues	\$181,033,958
Evnoncos	

Expenses

Education & General

Education & General:	
Instruction	\$56,030,320
Research	1,336,626
Public Service	6,492,600
Academic Support	13,935,082
Student Services	7,822,637
Institutional Support	17,583,261
Operation & Maintenance of Plant	26,021,835
Scholarships & Fellowships, Net*	47,409
Auxiliary Services	38,132,704
Interest on Indebtedness	3,389,175
Total Expenses	170,791,649
Net Increase in Fund Balance	\$10,242,309

^{*} SU's gross scholarships and fellowships are \$17.4 million.

Please Note: The financial information displayed is based on the University's submission to the University System of Maryland (USM) and is published prior to either the USM's or the external auditor's final review. As such, any subsequent changes that may have been requested and/or made are not reflected.